



Received: 21 March 2019 Accepted: 07 June 2019 First Published: 14 June 2019

*Corresponding author: Roshan Subedi, RMV, Center for Environmental and Agricultural Policy Research, Extension and Development (CEAPRED), NEPAL, Lalitpur 44700 Nepal E-mail: agr.roshan@gmail.com

[†]These authors contributed equally to this work.

Reviewing editor: Manuel Tejada Moral, University of Seville, Spain

Additional information is available at the end of the article

SOIL & CROP SCIENCES | RESEARCH ARTICLE

Climate-smart practices for improvement of crop yields in mid-hills of Nepal

Roshan Subedi^{1,2†}*, Laxmi Dutt Bhatta³, Erica Udas³, Nand Kishor Agrawal³, Keshab Datta Joshi¹ and Dinesh Panday^{4†}

Abstract: Farming in Nepal mostly represents the hill farming system with the dominance of small-holder farmers. In recent days, farmers in the country are impacted by climate change. Events of surface runoff, landslides, and soil erosions, along with changes in rainfall pattern and intensity have elevated a decline in crop productivity and soil fertility. Considering the situation, a pilot project on Resilient Mountain Village was implemented in Kavrepalanchowk district of Nepal from 2014–2016 with a participatory approach to demonstrate climate-smart practices. These practices include the application of locally prepared bio-fertilizer (named as "jholmal"), green manuring in rice (Oryza sativa L.) and mulching in bitter-gourd (Momordica charantia L.) to determine crop yields compared to farmers' business as usual practice. The results showed that there was a significant effect of jholmal in rice production during 2015-2016 when compared to farmers' business as usual practice. Likewise, green manuring also showed a significant difference in rice yield compared to farmers' usual practice in 2015-2016. Bitter-gourd yields were significantly higher in mulching treatment compared to the farmers' business as usual practice in 2015 and 2016. Rice yield increased by at least 10.1% and 8.1% while using jholmal and green manuring, respectively, whereas bitter-gourd yield



Roshan Subedi

ABOUT THE AUTHOR

Roshan Subedi has worked as Project Coordinator at Center for Environmental Agricultural Policy Research, Extension and Development (CEAPRED) for Resilient Mountain Village (RMV) project from 2015–2018. He is now working as Assistant Research Associate at International Maize and Wheat Improvement Center (CIMMYT). He has extensive experience of working with a community in agriculture development projects in Nepal. His research mainly includes adaptation to climate change at the community for building resilience to climate change. He also has an interest in carbon smart farming, sustainable food production system with food, water, and energy nexus.

PUBLIC INTEREST STATEMENT

Nepal is a mountainous country where hill farming system is dominantly practiced. In recent days, climate change has impacted agriculture and thus affected the livelihood of people depending on agriculture. Rainfall has been unpredictable, temperature is rising, extreme weather events such as flood, drought, and water scarcity are impacting the food production system. Adaptation at a local level is necessary to adjust to the changing scenario. Resilient Mountain Village, an integrated approach that combines social, economic, and environmental dimensions of sustainable development with climate change adaptation, resilience, and preparedness to future risks. It aims to test, demonstrate, and disseminate simple, affordable, and replicable climate-smart practices. This paper aims to bring results from eight villages of Kavre district to scale out the adaptive technologies. The results can be beneficial in planning for adaptation measures to smallholder farmers residing in the mountain region.





 \circledast 2019 The Author(s). This open access article is distributed under a Creative Commons Attribution (CC-BY) 4.0 license.

increased by 18.1% with mulching practices. Our findings show that farmers have adopted these practices and minimized the use of chemical fertilizers and pesticides, thus moving forward to producing safer food using a climate-friendly approach.

Subjects: Agriculture & Environmental Sciences; Conservation - Environment Studies; Biodiversity & Conservation

Keywords: climate-smart practices; green manuring; jholmal; mulching; Resilient Mountain Village

1. Introduction

Hill farming system in Nepal represents 40% of cultivated land predominantly practiced by smallholder farmers (Paudel, Tamang, Lamsal, & Paudel, 2011). In recent days, farmers in the country are impacted by climate change (Paudel, 2010). Events of surface runoff, landslides, and erosions are exacerbated by changing climate scenario and have been observed in many parts of the country affecting the crop yields (Agarwal et al., 2000; Panday, 2012).

The intergovernmental panel on climate change (IPCC) projected a severe impact on the mountain ecosystem due to climate change, largely impacting vulnerable and smallholder farmers (Intergovernmental Panel on Climate Change [IPCC], 2007). A recent assessment in the Hindu Kush Himalaya (HKH) revealed significant warming projection in the region over the 21st century. The temperature across the mountainous region in the HKH is projected to increase by $1-2^{\circ}$ C or in some places up to $4-5^{\circ}$ C by 2050, which is greater than the global average (Shrestha et al., 2015). Likewise, the projection of rainfall showed that the summer monsoon is likely to increase by 4-12% in a short run whereas by 4-25% in a longer term, however with regional variability across the HKH (Wester, Mishra, Mukherji, & Shrestha, 2019). In Nepal, the impacts of changing weather pattern are well discussed for mountain smallholder farmers (Gentle & Maraseni, 2012; Rai, Bhatta, Acharya, & Bhatta, 2018). Since, agriculture primarily relies on climatic conditions, climatic variability may have negative impacts on agroecosystem, increasing risks of pests and diseases, and altering nutrient cycle and soil moisture (Fuhrer, 2003; Jones & Thornton, 2003). Likewise, erratic rainfall, extreme weather events such as flood, and drought, water scarcity largely impact on food production, and other associated ecosystem services (Bhatta, van Oort, Stork, & Baral, 2015). Charmakar (2010) discussed the change in forest-agriculture-based livelihood strategies due to changing rainfall pattern and a prolonged drought period. Further, Paudel (2013) revealed an increase of pest and diseases in mountain agriculture, ultimately impacting on yields.

In addition, changing farming practices in recent days, with less interest to practice in-situ manuring, green manuring, and other traditional practices linking to livestock, forest and cropping systems have adversely affected crop production and soil fertility status (Pilbeam, Mathema, Gregory, & Shakya, 2005; Tiwari, Sitaula, Nyborg, & Paudel, 2008). The region also faces increasing male outmigration to seek a better job and income opportunities, e.g., in the Koshi River Basin of Nepal, there was at least one migrant in 38.6% of households out-migrated mostly international (Hussain, Rasul, Mahapatra, & Tuladhar, 2016). This has increased women drudgery, making them responsible also to manage agriculture and natural resources. On the other hand, growing population, changing food habit, and market opportunities have increased land intensification in the hilly regions to meet the increasing food demand which resulted to decline in soil fertility and low crop productivity, especially in peri-urban areas (Bhatta & Doppler, 2011). The use of chemical fertilizer has hence, dramatically increased from a national average of 16.7 kg ha⁻¹ in 2002 to 67.4 kg ha⁻¹ in 2014 (CBS, 2013). However, the promotion of chemical fertilizers in hills and mountains is not beneficial as the return to investments for smallholders having the land occupancy of 0.05 ha are

relatively lower compared to plains (Terai), where farmers own medium to large size farms (Takeshima, Adhikari, Kaphle, Shivakoti, & Kumar, 2016).

To address the above-mentioned complex drivers of socio-economic changes including the impacts of climate change in the agriculture sector, climate-smart practices were promoted through Resilient Mountain Village (RMV) project in 2014 among the smallholder farmers in Kavrepalanchowk (hereafter Kavre) district. RMV is an integrated approach that combines social, economic, and environmental dimensions of sustainable development with climate change adaptation, resilience, and preparedness to future risks. It aims to test, demonstrate and disseminate simple, affordable and replicable climate-smart practices among the smallholder farmers in Kavre district for wider out-and-up scaling. The elements of climate-smart practices in agriculture were adopted from Climate-Smart Agriculture (CSA) approach developed by the Food and Agriculture Organization (FAO) and Climate-Smart Villages (CSV), an adoption of CSA by the Consultative Group on Integrated Agriculture Research (CGIAR) aiming to foster sustainable development and food security in a changing climate context (CCAFS & CIMMYT, 2014; FAO, 2013).

The climate-smart agriculture practices aim to increase agricultural productivity and incomes of farmers, strengthen adaptive capacity and build resilience to climate change, and reduce greenhouse gases emissions where possible. This include water-smart practices (that increase water availability through water harvesting, storage, source protection and its efficient use), soil-smart practices (that improve soil health through safe farm inputs, stabilize soil erosion and reduce nutrient leaching), crop-smart practices (that promote multiple cropping, crop rotation, and use of local or climate tolerant varieties), information and communications technology, and crop and livestock insurance (CIAT, World Bank, CCAFS and LI-BIRD, 2017). This paper, however, highlights three major treatments contributing to soil and water-smart agriculture practices through the application of jholmal (home-made bio-fertilizer and also used as bio-pesticide), mulching, and green manuring as adaptive measures for smallholders (ICIMOD, 2016). Smith et al. (2007) suggested using these practices to be potential mitigation measures apart from strengthening the adaptive capacity of the smallholders.

This paper mainly presents a comparative assessment of different crop varieties using three different treatments-jholmal, green manuring, and mulching compared to the farmers' locally used business as usual practices from the experimental trials in 2015 and 2016. The details on the business as usual practice of the farmers are described in the methods section while describing the above three treatments.

2. Materials and methods

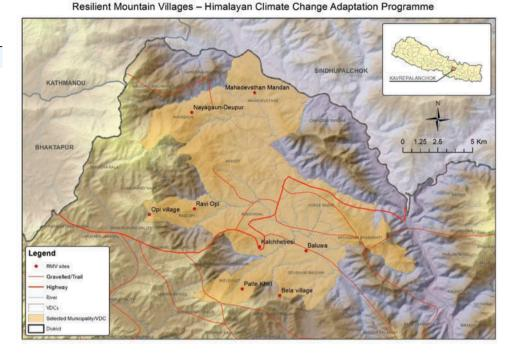
2.1. Study area

Kavre district is 30 km east from the capital city, Kathmandu, Nepal. It represents one of the midhill districts in Nepal and is well known for its agriculture practices like growing and supplying cereals, potatoes, and vegetables to the capital city. In 2014, the RMV project piloted its intervention in four villages of Kavre: Mahadevsthan Mandan (MM), Nayagaun-Deupur (ND), Kalchhebesi (KB), and Patlekhet (PK), and later in 2015, the project was extended to an additional four villages: Rabi (RB), Opi (OP), Baluwa (BA), and Bela (BE) (Figure 1). The eight pilot sites were selected along the altitudinal gradient to capture the heterogeneous geography in the mid-hills of Nepal; therefore, they represent the top hills with altitude ranging from 1227 to 1400 masl and the foothills with altitude from 878 to 968 masl (Table 1). Altogether, there were 1089 households selected in a participatory way within the eight villages, organized in 40 different groups to pilot the climatesmart agriculture practices (ICIMOD, 2016).

The climate in the study area is mostly sub-tropical, consisting mid-altitude ranges and river bank valleys. Meteorological data from the nearby Dhulikhel station showed an average annual temperature of 9.1°C in January and 21.7°C in June, depending upon the altitude. The area

Figure 1. Study area for Resilient Mountain Village project in Kavre district of Nepal.

(Source: ICIMOD).



| Table 1. The pilot | Table 1. The pilot sites of Resilient Mountain Village project in Kavre district of Nepal | | | |
|--------------------|---|-----------------|-------------------------|-----------------------------|
| S. N. | Name of Pilot Site | Altitude (masl) | Agro-ecological Zone | Soil types |
| 1 | Patlekhet (PK) | 1305 | Top Hills | Loam |
| 2 | Kalchhebesi (KB) | 968 | Foot Hills | Loam and sandy clay loam |
| 3 | Rabi (RB) | 895 | Foot Hills | Sandy loam and loam |
| 4 | Opi (OP) | 1400 | Top Hills | Loam and sandy loam |
| 5 | Mahadevsthan Mandan (MM) | 885 | Foot Hills | Loam and sandy loam |
| 6 | Nayagaun-Deupur (ND) | 1227 | Top Hills | Loam and sandy loam |
| 7 | Baluwa (BA) | 878 | Foot Hills | Loam and sandy loam |
| 8 | Bela (BE) | 1300 | Top Hills | Loam |

received around 1500–2000 mm of rainfall annually, which range from an average 7 mm rainfall in December to average of 444 mm in July.

2.2. Experimental design for the climate-smart practices

Three different climate-smart agriculture practices, namely jholmal application in rice, green manuring in rice and mulching in bitter gourd were demonstrated among the lead farmers in Kavre district. Farmers for experiment were selected on the basis of the agro-ecological zone for the representation of foothills and top hills. In each site, lead farmers from the farmers' group were selected through group meeting to conduct trials. The experimental trials for each of the three treatments and the respective control trails with business as usual practices included at least

three replications for each site in each crop (i.e., n equals to farmers having both experimental and control trails as replication for each crop). The experimental and control trials for all treatment types were established adjacent to each other to maintain homogenous site quality, slope, and aspect, whereas the potential site heterogeneity if any within and between the trails were neglected. The details on each treatment type along with the experimental design are elaborated below-

2.2.1. Jholmal

Jholmal is a homemade bio-fertilizer, also used as bio-pesticide prepared by mixing farmyard manure (FYM), animal urine, water, and plants having insect repellent properties in a defined ratio (Subedi, 2016). Jholmal is physically in a liquid state when prepared which is applied after diluting with water. There are three types of jholmal, namely, jholmal-1, jholmal-2, and jholmal-3 prepared and applied to the crops (Table 2). The pH and nutrient content (N, P, K) of different jholmal types is given in Table 3.

Jholmal application and its effect on yield of various crops such as rapeseed (*Brassica napus* L.), potato (*Solanum tuberosum* L.), rice (*Oryza sativa* L.), cauliflower (*Brassica oleracea* var. *botrytis*) were studied during the RMV pilot project in Kavre from 2014 to 2016. However, this paper includes the application of jholmal in rice production from 2015–2016 only. The growing season for rice was during June–July when the rainy season was onset. Nursery for rice was grown during premonsoon showers that is one month earlier the transplanting begins. This is normal rice growing season in Nepal. Altogether 37 farmers from the 8 eight project sites participated for conducting jholmal trial in rice, where Khumal-4 variety was selected for top hills, and Makawanpur-1 variety for foothills. For top hills 18 farmers and for foothills 19 farmers were selected on the basis of agroecological zones for rice growing areas and farmer's willingness to conduct the trials.

| Table 2. The preparation meth | e preparation method and application of various Jholmal-1, 2, and 3 | |
|-------------------------------|--|--|
| Jholmal Type | Preparation Method | Application Method |
| Jholmal-1 | Prepared from mixing FYM, animal urine, and water in equal proportion mixed thoroughly and kept in a plastic jar for 15 days. | Jholmal is ready to be applied after 15 days by diluting in 3–6 L water. Younger plants need more dilution while 3 L of water dilutions is done as plants get older |
| Jholmal-2 | Prepared from mixing animal urine and water in equal proportion mixed thoroughly and kept in a plastic jar for 15 days. | Jholmal is ready to be applied after 15 days by diluting in 3–6 L water. Younger plants need more dilution while 3 L of water dilutions is done as plants get older |
| Jholmal-3 | Prepared from mixing animal urine, water and chopped leaves of plants with properties of animal repellent and killing. The mixture is placed in plastic jars filled with water and urine and left from 25–30 days depending upon the temperature. | Jholmal is ready to be applied after 25-30 days by diluting in 3-6 L water. Younger plants need more dilution while 3 L of water dilutions is done as plants get older |

| Table 3. The p | H and nutrient o | ontent in jholm | al | | |
|------------------|------------------|-----------------------|---------------------------------------|---|---|
| Jholmal types | рН | Organic carbon (%) | Nitrogen (N) (mg g ⁻¹) | Phosphorus (P) (mg g ⁻¹) | Potassium (K) (mg mL ⁻¹) |
| Jholmal-1 | 8.1 | 1.7 | 1.3 | 0.1 | 0.2 |
| Jholmal-2 | 7.7 | 0.1 | 0.3 | 0.1 | 0.1 |
| Jholmal-3 | 6.7 | 0.5 | 0.3 | 0.2 | 0.1 |

The jholmal treatment was applied systematically in the experimental trails using 24 L jholmal-1 plus 36 L jholmal-2 plus 24 L jholmal-3 plus 600 kg FYM per 500 m² area. For control trials, the business as usual fertilizer application common in rice farming was considered as local farmers' practice. The farmers' local practice included using 4.5 kg N (equivalent to 9.8 kg urea) plus 2.8 kg P₂O₅ (equivalent to 6 kg di-ammonium phosphate or DAP) plus 2 kg K₂O (equivalent to 3.3 kg muriate of potash or MOP) plus 600 kg FYM per 500 m² area.

To assure the availability of nutrients during rice cultivation in critical growth stages, the Jholmal treatment in experimental trails was applied in four split doses. First, after seven days of transplanting, and the second, third, and fourth doses at 15 days interval over the rice growing season. Likewise, the farmers' local practice in the control trails included urea application in two splits, i.e., first after 30 days of transplanting and second after 45–50 days of transplanting, whereas other fertilizers (FYM, DAP, and MOP) were applied as basal doses.

The harvesting of rice from the experimental and control trials was done at its maturity, which was judged by hard and yellow colored grains, and golden yellowing of leaves. From each trial, three samples were taken from 1 m^2 area which was later averaged to record the yield. Samples were taken from the representative areas leaving two rows (equivalent to 40 cm) of plants from all the four sides to avoid border effect. The rice plants were cut with a sickle and left to dry for a few days. After 3–4 days of drying, threshing was done manually, and the rice grains were measured by digital weighing balance to record yield.

2.2.2. Green manuring

Experimental trials for the effect of green manure in rice were conducted during 2015 and 2016 using Sesbania (*Sesbania rostrata*). In 2015, six lead farmers were chosen from two pilot sites in the foothills of the rice growing areas. While in 2016, 24 lead farmers were chosen from eight pilot sites at both top hills and foothills. For the experiment, rice variety, Khumal-4 was selected in the top hills whereas Makawanpur-1 in the foothills. The field trials were divided into two equal halves, 125 m² each, and in one half of the trial, Sesbania was planted 45 days earlier before rice transplantation. Rice transplantation was done two days after green manure was incorporated in the soil.

Sesbania was sowed at 30 kg ha⁻¹ ratio in 125 m² green manure trial, and no external fertilizer was added. In the business as usual farmers' practice, which is 125 m² control trail 11–14 Mt ha⁻¹ of FYM, 59–70 kg N ha⁻¹ (equivalent to 128–152 kg urea ha⁻¹) and 40–46 kg P₂O₅ ha⁻¹ (equivalent to 85–99 kg DAP ha⁻¹) was applied. The farmers' business as usual practice included the application of urea in two splits, i.e., first after 30 days of transplanting and second after 45–50 days of transplanting. Other fertilizers (FYM and DAP) were applied as a basal dose. The yield determination is similar to the process described in jholmal treatment.

2.3. Mulching

Mulching involves covering plants with dried paddy straw and is extensively used during dry seasons to retain moisture and provide conducive temperature for crop growth (Subedi & Basnet, 2016). It is not a new practice in agriculture but, was promoted as one of the climate-smart practices that support water retention in soil, decrease evapotranspiration and also controls temperature fluctuation in soils providing plants to grow in a conducive environment (Mulumba & Lal, 2008; FAO, 2013).

Mulching is particularly suitable in the study area for early spring season vegetables before the pre-monsoon starts when there is limited water availability. The experiment was conducted during 2015 and 2016. Initially, project was implemented in four sites, therefore only 12 lead farmers from foothills participated in spring season of 2015 while 25 lead farmers from 8 different sites participated in 2016. Straw mulching was used in the experimental trails after transplanting in

bitter gourd (*Momordica charantia* L.) plants, whereas in the business as usual farmers' practice the topsoil of the control trails was left uncovered.

As bitter-gourd is a multiple harvesting crop, the farmers' experience judged the maturity of each fruit to measure the total yield. Farmers harvested the fruit according to the size and physical appearance of light green to green. It was made sure that the harvesting was done before the fruits ripe or get yellowish. Later, yields were recorded at each harvest by the lead farmers in close supervision of the agriculture technician working at the pilot sites.

The growing season for bitter-gourd was during February–March. The time is spring season and is normally dry with very rare rain and temperature increasing. The practices like mulching were promoted to protect crop from drying and saving water from evapotranspiration loss.

2.4. Meteorological stations

The RMV project established three meteorological stations during 2014 in collaboration with public schools. Weather data, including minimum and maximum temperature, precipitation and relative humidity were recorded manually on a daily basis. In this manuscript, we included data from two stations, one stationed at the foothill and another at the top hill. The altitude and location of the meteorological stations are presented in Table 4.

2.5. Data analysis

Yield data from the experimental and farmers' field locations were extrapolated in per hectare area and mentioned in ton per hectare. The effects of the major three treatment types on crop yield from the experimental and control trials were analyzed using paired *t*-test in SAS software. Location-wise mean crop yields were separated using least square means for each treatment. Significant differences of treatments were stated at 95% confidence interval.

The climate data collected from Mahadevstan Mandan (MM) represented foothill and Patlekhet (PK) represented the top hill to analyze the variation in weather patterns during the growing season. The daily data were averaged to monthly maximum and minimum temperature, while total rainfall received was summed up for each month at each meteorological station.

3. Results and discussion

3.1. Weather condition during the growing season

The temperature trend in the foothill showed lowest monthly average minimum temperature of about 7°C during December in 2015 and in January 2016, while the highest monthly average maximum temperature was about 33°C during May in 2015 and about 35°C in August 2016. At the top hill, the lowest monthly average minimum temperature was about 5°C during January 2015 and about 8°C in January 2016, while the highest monthly average maximum temperature was about 32°C during June in 2015 and about 30°C during April in 2016. This temperature scenario represented mid-hill situation of Nepal where summers are hot with maximum temperature

| Table 4. Meteorologica | l Stations in various ag | ro-ecological zone in K | avre |
|---|--------------------------|-------------------------------|----------------------|
| Name of Meteorological stations | Altitude (masl) | Location | Agro-ecological Zone |
| Shree Dedithumka Higher Secondary School, Mahadevstan | 885 | 27°43'08.8"N 85° 37'02.6"E | Foot hill |
| Shree Hanuman Higher Secondary School, Patlekhet | 1305 | 27°35′36.8"N 85° 35′20.1"E | Top hill |

exceeding 25°C and cold winters (Shrestha, 2012). Usually, in Nepal, the temperature is lowest from December to January, while May and June are the hottest months (DHM, 2015).

The rainfall pattern showed peak rainfall during August and June in 2015 and 2016, respectively, at foothill region. The rainfall pattern at the top hill region showed peak rainfall during August in 2015 while during 2016 the peak rainfall was in June. The rainfall pattern during both years in the study sites showed that more than 80.2% of rainfall showered in between June and September (Figure 2). The rainfall pattern showed that winter and spring seasons are drier and for smallholder farmers, water management is challenging in this period. Practices like straw mulching can be thus applied during winter and spring season to prevent evapotranspiration loss from the soil. Mulching conserves soil moisture and provides a conducive environment to plants by reducing the temperature fluctuation in soil (Mulumba & Lal, 2008).

3.2. Effects of jholmal on rice yield

A significant difference in rice yield was observed due to the effect of jholmal. Rice yields were higher by 15.5% in jholmal experimental trails compared to the control during 2015 whereas, in 2016 the rice yield increased by 10.6% compared to the control trails (Table 5). The difference in the increased percentage of rice yield during 2015 and 2016 may be referred to the lower number of sample size in 2015 (n = 12) from only four pilot sites compared to the sample from eight sites in 2016 (n = 25). Since inferential statistics makes predictions based on the sample size of the given population, the larger the sample size, more reliable is the result although the cost and time to

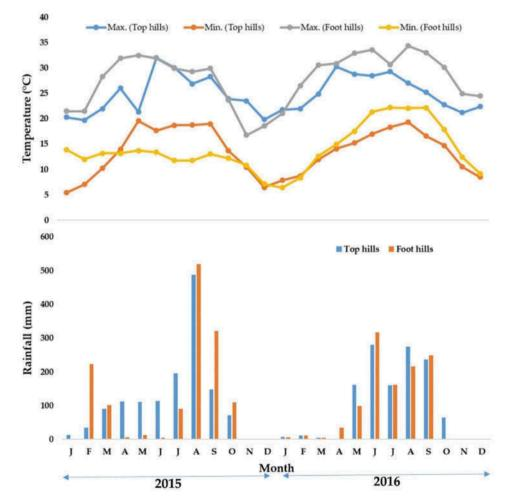


Figure 2. Study area monthly maximum and minimum temperatures and rainfall in top hills (Location: Patlekhet) and foothills (Location: Mahadevsthan Mandan) from 2015 to 2016. Alphabets in X-axis represent short form of the month (such as J for January, F for February, etc.).

| Treatment | Yield, t ha ⁻¹ | | |
|-------------------------------|---------------------------|---------------|--|
| | 2015 | 2016 | |
| 1. Jholmal (in rice) | | • | |
| Jholmal | 5.2 (n = 12) | 5.2 (n = 25) | |
| No jholmal | 4.5 | 4.7 | |
| ignificance | ** | ** | |
| . Green manuring (in rice) | | · | |
| reen manure | 5.3 (n = 6) | 4.5 (n = 24) | |
| o green manure | 4.9 | 4.1 | |
| ignificance | * | NS | |
| 3. Mulching (in bitter gourd) | · | · | |
| Aulching | 18.1 (n = 12) | 18.2 (n = 25) | |
| lo mulching | 15.3 | 15.4 | |
| ignificance | * | ** | |

Brized t test for the effects of major treatments on even yields in Knyre district

***P* < 0.01, **P* < 0.05, NS = not significant

No jholmal, no green manure, and no mulching are the control treatments against application of jholmal, green manure, and mulching, respectively. These control treatments define farmers' business as usual practice in the study area.

increase the sample size is often high. The results of 2015 and 2016, showed that the jholmal treatment has a positive effect on rice yield compared to the business as usual farmers' practice in Kavre district. Figures 3 and 4 revealed an increase in rice yield to jholmal application in all the sites in both the years compared to the control trails.

On the other hand, among the four pilot sites experimented in 2015, the highest rice yield of 6.2 t ha^{-1} was observed in Mahadevstan Mandan (MM), followed by Nayagaun Deupur (ND) when jholmal was applied (Figure 3). Likewise in 2016, the highest rice yield was recorded to be 6.7 t ha^{-1} , in Kalchhebesi (KB) under jholmal treatment, which is 19.2% increase compared to the farmers' usual practice (Figure 4). In both years, the rice yield was found to be higher in those sites that are in the foothills, this might be due to the higher production capacity of Makawanpur-1 variety, given the suitable growing conditions in the foothills and river basins.

While considering an increase in crop production and improvement in soil health, environment aspects from soil degradation and its management cannot be ignored because there is a strong impact in global carbon cycle due to nutrient input and soil erosion (Lal, 2003; Panday, Maharjan, Chalise, Shrestha, & Twanabasu, 2018). Soil nutrient depletion may result in yield loss and cause a threat to food security of marginalized people living in sloppy terrains (Tan, Lal, & Wiebe, 2005). In the current study, the yield increments (up to 10–20%) as a result of jholmal use can be attributed, but not limited to the increased availability of manure-N due to anaerobic digestion of liquid manure (Webb et al., 2013). The increase in crop yield due to the application of jholmal may be as a result of the faster supply of nutrient with foliar application that supplement plant growth by overcoming temporary nutrient deficiencies (Gajjela, Chatterjee, Subba, & Sen, 2018). Similarly, increased activities of growth promoting bacteria contained in jholmal may also increase nitrogen fixation in soil, induce growth hormone production and control pathogens to enhance the crop growth (Rakesh, Poonguzhali, Saranya, Suguna, & Jothibasu, 2017).

Further, there is an increased interest among the farmers towards jholmal use as it can be produced at home, and moreover, this practice is getting popular among women farmers (Agrawal, Bhatta, Gjerdi, & Joshi, 2018) and 138 farmers immediately adopted this technology after few demonstrations. The farmers used jholmal as bio-fertilizer and applied for crop

7

6

Jholmal No jholmal

Figure 3. Effects of jholmal/no jholmal on rice yield (mean ± standard error) in 2015 in four different sites: Mahadevstan Mandan (MM), Nayagaun-Deupur (ND), Kalchhebesi (KB), and Patlekhet (PK).

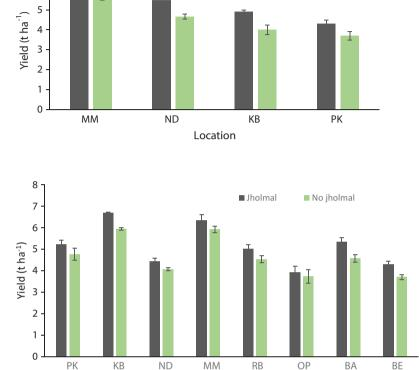


Figure 4. Effects of jholmal/no jholmal on rice yield (mean ± standard error) in 2016 in eight different sites: Patlekhet (PK), Kalchhebesi (KB), Nayagaun-Deupur (ND), Mahadevsthan Mandan (MM), Rabi (RB), Opi (OP), Baluwa (BA), and Bela (BE).

production as an alternative to chemical fertilizer. By this, it is also reducing dependency on the external inputs (e.g., purchase of chemical fertilizers), thus increasing their adaptive capacity to build resilience at a community level (Bayleyegn et al, 2018; Gurung, Basnet, Paudel, Chaudhary, & Bhatta, 2017).

Location

3.3. Effects of green manuring on rice yield

Practices like green manuring and organic compost addition have shown a positive impact on soil by improving physical properties, especially increasing soil moisture in rainfed farming, reducing the erosion and making cropping system more resilient (Borthakur, Tivelli, & Purquerio, 2012). The analysis of effect of green manuring on rice yield during 2015 showed a significant difference with 8.1% higher yield compared to farmers' usual practice in the control trial (Table 5). The rice yield was highest at Mahadevstan Mandan (MM) in 2015 with 5.6 t ha⁻¹ yield produced by applying green manuring. This might be because of the variation observed due to increased rice yield due to green manuring at six sites, whereas at other two sites (Bela and Opi) the farmers' usual practice surpassed the rice yield (Figure 6). The reason for lower rice yield when applying green manuring at the two sites might be because of the lesser decomposition rate at the top hills with limitation of water and temperature.

Nevertheless, an experiment on green manure (*Sesbania rostrate*) by Latt, Myint, Yamakawa, and Ogata (2009) in Myanmar showed that green manuring could produce higher rice yield compared to the urea-N application of 40 and 80 kg N ha⁻¹. Green manuring is one of the recommended climate-smart agricultural practices for smallholders, who mostly avoid buying external inputs and resources owing to their low affordability (Gurung et al., 2017). Besides, green manuring is taken as soil-smart practice or climate adaptive practice, which equally has mitigation potential (FAO, 2013). The

Figure 5. Effects of green manuring/no green manuring on rice yield (mean ± standard error) in 2015 in two different sites: Mahadevstan Mandan (MM) and Kalchhebesi (KB).

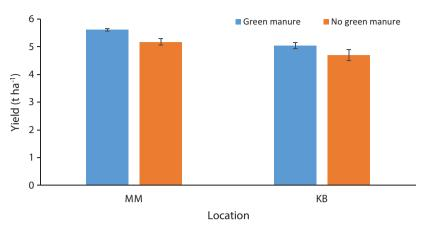
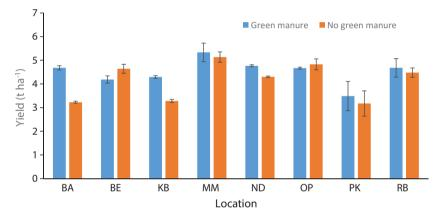


Figure 6. Effects of green manuring/no green manuring on rice yield (mean ± standard error) in 2016 in eight different sites: Baluwa (BA), Bela (BE), Kalchhebesi (KB), Mahadevsthan Mandan (MM), Nayagaun-Deupur (ND), Opi (OP), Patlekhet (PK), and Rabi (RB).



promotion of green manuring in rice can benefit the smallholders by reducing the cost of rice production as well as foster sustainability and resilience of the farm systems.

3.4. Effects of mulching on bitter-gourd yield

A significant difference on bitter-gourd yield was observed with increase in bitter-gourd yields by 18.3% in 2015 and 18.1% in 2016 due to the effect of mulching compared to the farmers' business as usual practice (Table 5). Among the pilot sites from 2015 and 2016, the highest bitter-gourd yield of 22.0 t ha^{-1} and 22.8 t ha^{-1} , respectively, was recorded from Mahadevstan Mandan (MM) under the straw mulching treatment (Figures 7 and 8). Likewise, the lowest bitter-gourd yields were recorded under farmer's usual practice in control treatment of Baluwa and Bela sites.

Mulching is one of the most popularly adopted practices during the RMV project. Farmers were attracted towards mulching practice as they could save water and labor expenses (Subedi & Basnet, 2016) from growing bitter-gourd during the early spring season when there is less water available for irrigation.

4. Conclusion

The paper discussed three major climate-smart practices: application of jholmal, green manure, and mulching that has been introduced through RMV Project among the smallholder farmers in the mid-hills region of Nepal. The project was successful in introducing various low cost, simple and affordable practices to the smallholder farmers in Kavre to keep their agricultural yield high and at the same time supporting to minimize the cost of production by using locally available resources

Figure 7. Effect of mulching/no mulching on bitter-gourd yield (mean ± standard error) in 2015 in six different sites: Mahadevsthan Mandan (MM), Nayagaun-Deupur (ND), Kalchhebesi (KB), RabiOpi (RO), Bela (BE), and Baluwa (BA).

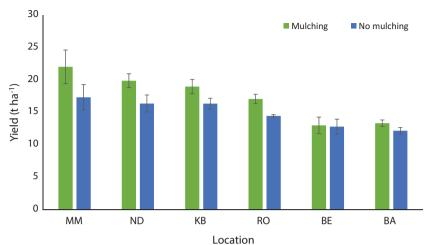
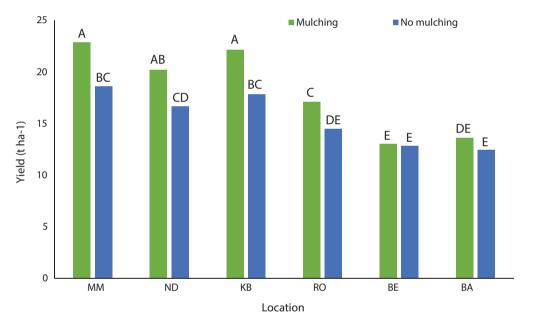


Figure 8. Effect of mulching/no mulching on bitter-gourd yield in 2016 in six different sites: Mahadevsthan Mandan (MM), Nayagaun-Deupur (ND), Kalchhebesi (KB), RabiOpi (RO), Bela (BE), and Baluwa (BA). M stands mulching and NM for no mulching practice. Average yield with the same letter among the sites is not significantly (p < 0.001, LSD) different by treatments.



that can be prepared at home. The results from three major climate-smart practices piloted in the study area showed higher crop yields compared to farmers' business as usual practice that attracted many farmers to adopt such practices, for example, 138 farmers from the vicinity of the study area adopted jholmal, and gradually changing their agriculture system towards organic agriculture, using less chemical and producing safe food. The promotion of jholmal also contributes towards integrated agriculture, where livestock and agroforestry components have to be combined as jholmal requires animal urine and locally available plant materials as a major constituent. Our study showed a positive result in terms of production using different climate-smart practices. However, there is still a need of further research on these practices to understand the effects on productivity of different crops and impacts to soil health (soil nutrient, soil texture, pH, water holding capacity) at different agro-ecological regions.

Acknowledgements

Authors would like to thank the entire team of Resilient Mountain Village Project (RMV) at ICIMOD and CEAPRED for their continuous support and guidance. Authors are also thankful to the residents of Mahadevstan, Nayagaun, Kalchhebesi, Patlekhet, Rabiopi, Baluwa, and Bela and the anonymous reviewers for their constructive comments.

Funding

This research is funded by the Ministry of Foreign Affairs, Norway; the Swedish International Development Agency (SIDA) through ICIMOD; and core funds from ICIMOD contributed by the Governments of Afghanistan, Australia, Austria, Bangladesh, Bhutan, China, India, Myanmar, Nepal, Norway, Pakistan, Switzerland, and the United Kingdom.

Competing Interests

The authors declare no competing interests.

Author details

- Roshan Subedi^{1,2} E-mail: agr.roshan@gmail.com Laxmi Dutt Bhatta³ E-mail: laxmi.bhatta@icimod.org Erica Udas³ E-mail: erica.udas@icimod.org Nand Kishor Agrawal³ E-mail: nandkishor.agrawal@icimod.org Keshab Datta Joshi¹
- E-mail: keshab.joshi@ceapred.org.np Dinesh Panday⁴
- E-mail: dinesh.panday@unl.edu
- ORCID ID: http://orcid.org/0000-0001-8452-3797
- ¹ RMV, Center for Environmental and Agricultural Policy Research, Extension and Development (CEAPRED), Patan, Lalitpur, 44700, Nepal.
- ² NSAF, International Wheat and Maize Improvement Center (CIMMYT), Patan, Lalitpur, 44700, Nepal.
- ³ Ecosystem Theme, International Center for Integrated Mountain Development (ICIMOD), Patan, Lalitpur, 44700, Nepal.
- ⁴ Department of Agronomy and Horticulture, University of Nebraska-Lincoln (UNL), Lincoln, NE 68583 USA.

Conflicts of Interest

The authors declare no conflict of interest.

Disclaimer

This study was undertaken by the Himalayan Climate Change Adaptation Program (HICAP) at the International Centre for Integrated Mountain Development (ICIMOD). HICAP was implemented jointly by ICIMOD, CICERO, and Grid-Arendal in collaboration with local partner, CEAPRED in Kavre, Nepal. The views and interpretations in this publication are those of the authors and should not be attributed to ICIMOD, HICAP, CEAPRED or the donors.

Citation information

Cite this article as: Climate-smart practices for improvement of crop yields in mid-hills of Nepal, Roshan Subedi, Laxmi Dutt Bhatta, Erica Udas, Nand Kishor Agrawal, Keshab Datta Joshi & Dinesh Panday, *Cogent Food & Agriculture* (2019), 5: 1631026.

References

Agarwal, P. K., Bandyopadhyay, S. K., Pathak, H., Kalra, N., Chander, S., & Kumar, S. (2000). Analysis of yield trends of the rice-wheat system in north-western India. *Outlook on Agriculture*, *29*(4), 259–268. doi:10.5367/00000000101293329

- Agrawal, N. K., Bhatta, L., Gjerdi, H. L., & Joshi, K. D. (2018). Creating foundations for resilient agricultural development in Kavre, Nepal. In C. Batchelor & J. Schnetzer (Eds.), Compendium on climate smart irrigation (pp. 112-115). Rome, Italy: Global Alliance for Climate- Smart Agriculture.
- Bayleyegn, D., Ericksen, P., & Solomon, D. (2018). Climate resilient green economy strategy. Retrieved from https://cgspace.cgiar.org/bitstream/handle/10568/ 97788/CRGEdoc.upload.pdf?sequence=5&isAllowed=y
- Bhatta, G. D., & Doppler, W. (2011). Smallhoder peri-urban organic farming in Nepal: A comparative analysis of farming systems. Journal of Agriculture, Food Systems and Community Development, 1(3), 163-180.
- Bhatta, L. D., van Oort, B., Stork, N., & Baral, H. (2015). Ecosystem services and livelihoods in a changing climate: Understanding local adaptations in the Upper Koshi, Nepal. International Journal of Biodiversity Science, Ecosystem Services & Management, 11(2), 145–155. doi:10.1080/ 21513732.2015.1027793
- Borthakur, P. K., Tivelli, S. W., & Purquerio, L. F. (2012). effect of green manuring, mulching, compost and microorganism inoculation on size and yield of lettuce. *Acta Horticulturae*, 933, 165–172. doi:10.17660/ActaHortic.2012.933.19
- CBS. (2013). National sample census of agriculture Nepal 2011/2012. Central Bureau of Statistics, Kathmandu, Nepal. Retrieved from http://cbs.gov.np/image/data/ Agriculture/National%20Level/NATIONAL%20REPORT %202011 12.pdf
- CCAFS & CIMMYT. (2014). Climate-smart villages in Haryana, India. New Delhi, India: CCAFS.
- Charmakar, S. (2010). Exploring existing local adaptation practices and potential strategic options to address climate change impact on biodiversity and its dependents of Nepal. Report submitted to National Adaptation Programme of Action/Ministry of Environment. Kathmandu: Government of Nepal.
- CIAT, World Bank, CCAFS and LI-BIRD. (2017). Climatesmart agriculture in Nepal. CSA country profiles for Asia series (pp. 26). Washington, D.C.: International Center for Tropical Agriculture (CIAT); The World Bank; CGIAR Research Program on Climate Change, Agriculture and Food Security (CCAFS); Local Initiatives for Biodiversity Research and Development (LI-BIRD).
- DHM. (2015). Study of climate and climatic variation over Nepal. Ministry of science, technology and environment, Government of Nepal. Retrieved from https:// www.dhm.gov.np/uploads/climatic/47171194Climate %20and%20Climatic%20variability%20of%20Nepal-2015.pdf
- FAO. (2013). Module 7: Climate smart crop production system. Climate smart agriculture source book. Rome, Italy: Food and Agriculture Organization. Retrieved from http://www.fao.org/3/a-i3325e.pdf
- Fuhrer, J. (2003). Agroecosystem responses to combinations of elevated CO2, ozone, and global climate change. Agriculture, Ecosystems & Environment, 97, 1–20. doi:10.1016/S0167-8809(03)00125-7
- Gajjela, S., Chatterjee, R., Subba, S., & Sen, A. (2018). Prospect of liquid organic manure on organic bitter gourd cultivation. *Journal of Pharmacognosy and Phytochemistry*, 7(6), 189–193.
- Gentle, P., & Maraseni, T. N. (2012). Climate change, poverty and livelihoods: Adaptation practices by rural mountain communities in Nepal. *Environmental Science & Policy*, 21, 24–34. doi:10.1016/j. envsci.2012.03.007

- Gurung, A., Basnet, B. B., Paudel, B., Chaudhary, P., & Bhatta, K. (2017). Scaling up pathways for champion climate-smart agriculture technologies and practices in Nepal. Retrieved from https://cdkn.org/wp-content /uploads/2017/07/CSA-Scaling-Up-Pathways.pdf
- Hussain, A., Rasul, G., Mahapatra, B., & Tuladhar, S. (2016). Household food security in the face of climate change in the Hindu-Kush Himalayan region. *Food Security*, 8(5), 921–937. doi:10.1007/s12571-016-0607-5
- ICIMOD. 2016. Resilient mountain villages: Laying foundations for resilient development through simple solutions. Kathmandu: International Center for Integrated Mountain Development. Retrieved from http://lib.ici mod.org/record/32371/files/icimodRMV.pdf
- Intergovernmental Panel on Climate Change (IPCC). (2007). Summary for policy makers. In M. L. Parry, O. F. Canziani, J. P. Palutikof, P. J. Linden, & C. E. Hanson (Eds.), Climate change 2007: Impacts, adaptation and vulnerability. Contribution of working group II to the fourth assessment report of the intergovernmental panel on climate change (pp. 2–18). Cambridge (UK): Cambridge University Press.
- Jones, P. G., & Thornton, P. K. (2003). The potential impacts of climate change on maize production in Africa and Latin America in 2055. *Global Environmental Change*, 13, 51–59. doi:10.1016/ S0959-3780(02)00090-0
- Lal, R. (2003). Soil erosion and the global carbon budget. Environment International, 29, 437. doi:10.1016/ S0160-4120(02)00167-8
- Latt, Y. K., Myint, A. K., Yamakawa, T., & Ogata, K. (2009). The effect of green manure (*Sesbania rostrate*) on the growth and yield of rice. *Journal of the Faculty of Agriculture, Kyushu University*, 54(2), 313–319.
- Mulumba, L. N., & Lal, R. (2008). Mulching effects on selected soil physical properties. Soil and Tillage Research, 98(1), 106–111. doi:10.1016/j. still.2007.10.011
- Panday, D. (2012). Adapting climate change in agriculture: The sustainable way in Nepalese context. Hydro Nepal Journal of Water Energy and Environment, 11, 91–94. doi:10.3126/hn.v11i1.7222
- Panday, D., Maharjan, B., Chalise, D., Shrestha, R. K., & Twanabasu, B. (2018). Digital soil mapping in the Bara District of Nepal using Kriging tool in ArcGIS. *PloS One.* doi:10.1371/journal.pone.0206350
- Paudel, B., Tamang, B. B., Lamsal, K., & Paudel, P. (2011). Planning and costing of agricultural adaptation with reference to integrated hill farming systems in Nepal. London, UK: International Institute for Environment and Development (IIED).
- Paudel, M. N. (2010). Effect of climate change on food production and its implication in Nepal. Agronomy Journal of Nepal, 1, 40–49. doi:10.3126/ajn.v1i0.7541
- Paudel, P. (2013). Climate change vulnerability of mountain agriculture: A case from Sushma Chhemawati VC, Dolakha district (Dissertation). Tribhuvan University, Kathmandu.
- Pilbeam, C., Mathema, S. B., Gregory, P., & Shakya, P. (2005). Soil fertility management in the mid-hills of Nepal: Practices & perceptions. Agriculture and Human Values, 22, 243. doi:10.1007/s10460-004-8284-y

- Rai, R. K., Bhatta, L. D., Acharya, U., & Bhatta, A. P. (2018). Assessing climate-resilient agriculture for smallholders. *Environmental Development*, 27, 26–33. doi:10.1016/j.envdev.2018.06.002
- Rakesh, S., Poonguzhali, S., Saranya, B., Suguna, S., & Jothibasu, K. (2017). Effect of Panchagavya on growth and yield of abelmoschus esculentus cv. Arka Anamika. International Journal of Current Microbiology and Applied Sciences, 6, 3090–3097. doi:10.20546/ijcmas.2017.609.380
- Shrestha, A. B., Agrawal, N. K., Alfthan, B., Bajracharya, S. R., Maréchal, J., & Van Oort, B. (2015). The Himalayan climate and water atlas: Impact of climate change on water resources in five of Asia's major river basins. GRID-Arendal and CICERO: ICIMOD, Kathmandu, Nepal.
- Shrestha, J. L. N. (2012). Climates of Nepal. The Himalayan review. In J. L. N. Shrestha (Ed.), Climate of Nepal and its implications. World wildlife fund for nature (Vol. VII 1975). Retrieved from http://assets. panda.org/downloads/climates_of_nepal.pdf
- Smith, P., Martino, D., Cai, Z., Gwary, D., Janzen, H., Kumar, P., McCarl, B., Ogle, S., O'Mara, F., Rice, C., Scholes, B. & Sirotenko, O. (2007). Agriculture. In B. Metz, O. R. Davidson, P. R. Bosch, R. Dave, & L. A. Meyer (Eds.), Climate change 2007: Mitigation. Contribution of working group III to the fourth assessment report of the intergovernmental panel on climate change (pp. 499-500). Cambridge, UK: Cambridge University Press.
- Subedi, R. (2016). Jholmal A chemical-free solution for farmers in Kavre. International Centre for Integrated Mountain Development. Retrieved from http://www. icimod.org/?q=24318
- Subedi, R., & Basnet, S. (2016). Straw Mulches aid farmers battling drought. International centre for integrated mountain development. Retrieved from http://www. icimod.org/?q=24032
- Takeshima, H., Adhikari, R. P., Kaphle, B. D., Shivakoti, S., & Kumar, A. (2016). Determinants of chemical fertilizer use in Nepal: Insights based on price responsiveness and income effects. *International Food Policy Research Institute*, Discussion paper 1507, 1-38.
- Tan, Z., Lal, R., & Wiebe, K. (2005). Global soil nutrient depletion and yield reduction. *Journal of Sustainable Agriculture*, 26. doi:10.1300/J064v26n01_10
- Tiwari, K. R., Sitaula, B. K., Nyborg, I. L., & Paudel, G. S. (2008). Determinants of farmers' adoption of improved soil conservation technology in a middle mountain watershed of central Nepal. Environmental Management, 42(2), 210–222. doi:10.1007/s00267-008-9137-z
- Webb, J., Sørensen, P., Velthof, G., Amon, B., Pinto, M., Rodhe, L., ... Reid, J. (2013). An assessment of the variation of manure nitrogen efficiency throughout europe and an appraisal of means to increase manure-n efficiency. Editor: Sparks, D.L. Advances in Agronomy, 119, 371–442. doi:10.1016/B978-0-12-407247-3.00007-X
- Wester, P., Mishra, A., Mukherji, A., & Shrestha, A. B. (eds). (2019). The Hindu Kush Himalaya assessment— Mountains, climate change. Cham: Sustainability and People Springer Nature Switzerland AG.



© 2019 The Author(s). This open access article is distributed under a Creative Commons Attribution (CC-BY) 4.0 license.

You are free to:

Share — copy and redistribute the material in any medium or format. Adapt — remix, transform, and build upon the material for any purpose, even commercially. The licensor cannot revoke these freedoms as long as you follow the license terms. Under the following terms: Attribution — You must give appropriate credit, provide a link to the license, and indicate if changes were m You may do so in any reasonable manner, but not in any way that suggests the licensor endorses you or you



Attribution — You must give appropriate credit, provide a link to the license, and indicate if changes were made. You may do so in any reasonable manner, but not in any way that suggests the licensor endorses you or your use. No additional restrictions You may not apply legal terms or technological measures that legally restrict others from doing anything the license permits.

Cogent Food & Agriculture (ISSN: 2331-1932) is published by Cogent OA, part of Taylor & Francis Group. Publishing with Cogent OA ensures:

- Immediate, universal access to your article on publication
- High visibility and discoverability via the Cogent OA website as well as Taylor & Francis Online
- Download and citation statistics for your article
- Rapid online publication
- Input from, and dialog with, expert editors and editorial boards
- Retention of full copyright of your article
- Guaranteed legacy preservation of your article
- Discounts and waivers for authors in developing regions

Submit your manuscript to a Cogent OA journal at www.CogentOA.com